UNITED STATES BANKRUPTCY COURT Western District of Tennessee PETITIONS CLOSED FOR TWELVE MONTH PERIODS BY DIVISIONS

	Jan 1, 2023 - Dec 31, 2023		
	Memphis	Jackson	Totals
Chapter 7	1,380	490	1,870
Chapter 11	17	4	21
Chapter 12	0 5,587	0 1,382	6 060
Chapter 13 _ Totals:	6,984	1,362	6,969 8,860
i Otais.			
	Jan 1, 2022 - Dec 31, 2022 Memphis Jackson Totals		
Chapter 7	1,215	426	1,641
Chapter 11	1,213 5	4	9
Chapter 12	0	0	0
Chapter 13	4,960	1,407	6,367
Totals:	6,180	1,837	8,017
		21 - Dec 31	
_	Memphis	Jackson	Totals
Chapter 7	1,672	564	2,236
Chapter 11	13	10	23
Chapter 12	0	1	1
Chapter 13 _	5,291	1,620	6,911
Totals:	6,976	2,195	9,171
		20 - Dec 31	
_	Memphis	Jackson	Totals
Chapter 7	2,329	785	3,114
Chapter 11	13	6	19
Chapter 12	0	1	1
Chapter 13 _	6,038	1,641	7,679
Totals:	8,380	2,433	10,813
2023 Over 2022			
<u> </u>	Memphis	Jackson	Total %
Chapter 7	165	64	13.95%
Chapter 11	12	0	133.33%
Chapter 12	0	0	0.00%
Chapter 13 _	627	(25)	9.46%
Totals:	804	39	10.52%

	% of Closings by		
<u>-</u>	Memphis	Jackson	Total Closings
Chapter 7	74%	26%	21%
Chapter 11	81%	19%	0%
Chapter 12	0%	0%	0%
Chapter 13	80%	20% 21%	79%
<u>Totals:</u>	79%		100%
	% of Closings by		
	Memphis	Jackson	Total Closings
Chapter 7	74%	26%	20%
Chapter 11	56%	44%	0%
Chapter 12	0%	0%	0%
Chapter 13	78%	22%	79%
Totals:	77%	23%	100%
	% of Closings by	Chap. By Div.	Chapter % of
	Memphis	Jackson	Total Closings
_			
Chapter 7	75%	25%	24%
Chapter 7 Chapter 11 Chapter 12	75%	25%	24% 0%
Chapter 11	75% 57%	25% 43%	24% 0% 0%
Chapter 11 Chapter 12	75% 57% 0%	25% 43% 100%	24% 0% 0% 75%
Chapter 11 Chapter 12 Chapter 13	75% 57% 0% 77%	25% 43% 100% 23% 24%	24% 0% 0% 75% 100%
Chapter 11 Chapter 12 Chapter 13	75% 57% 0% 77% 76%	25% 43% 100% 23% 24%	24% 0% 0% 75% 100%
Chapter 11 Chapter 12 Chapter 13	75% 57% 0% 77% 76% % of Closings by	25% 43% 100% 23% 24% Chap. By Div.	24% 0% 0% 75% 100% Chapter % of Total Closings
Chapter 11 Chapter 12 Chapter 13 Totals:	75% 57% 0% 77% 76% % of Closings by Memphis	25% 43% 100% 23% 24% Chap. By Div. Jackson	24% 0% 0% 75% 100% Chapter % of Total Closings
Chapter 11 Chapter 12 Chapter 13 Totals:	75% 57% 0% 77% 76% % of Closings by Memphis 75%	25% 43% 100% 23% 24% Chap. By Div. Jackson 25% 32%	24% 0% 0% 75% 100% Chapter % of Total Closings 29%
Chapter 11 Chapter 12 Chapter 13 Totals: Chapter 7 Chapter 11	75% 57% 0% 77% 76% % of Closings by Memphis 75% 68%	25% 43% 100% 23% 24% Chap. By Div. Jackson 25%	24% 0% 0% 75% 100% Chapter % of Total Closings 29% 0% 0%
Chapter 11 Chapter 12 Chapter 13 Totals: Chapter 7 Chapter 11 Chapter 12	75% 57% 0% 77% 76% % of Closings by Memphis 75% 68% 0%	25% 43% 100% 23% 24% Chap. By Div. Jackson 25% 32% 100%	24% 0% 0% 75% 100% Chapter % of Total Closings 29% 0%
Chapter 11 Chapter 12 Chapter 13 Totals: Chapter 7 Chapter 11 Chapter 12 Chapter 13	75% 57% 0% 77% 76% % of Closings by Memphis 75% 68% 0% 79%	25% 43% 100% 23% 24% Chap. By Div. Jackson 25% 32% 100% 21%	24% 0% 0% 75% 100% Chapter % of Total Closings 29% 0% 0% 0% 71%

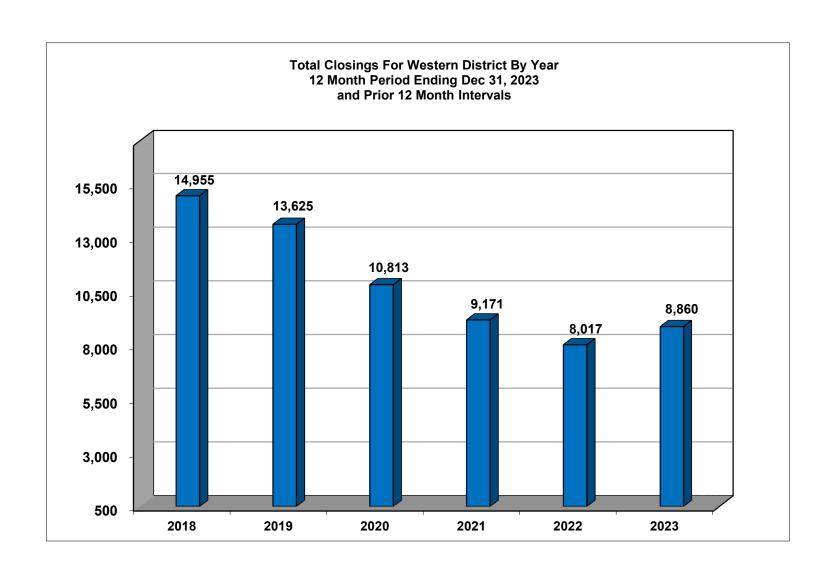
	Memphis	Jackson	Total %
Chapter 7	165	64	13.95%
Chapter 11	12	0	133.33%
Chapter 12	0	0	0.00%
Chapter 13	627	(25)	9.46%
Totals:	804	39	10.52%

2222 2 2222	
10.52%	
(Dotti Divisions)	
(Both Divisions)	
2023 Over 2022	
O Torun Onungo	

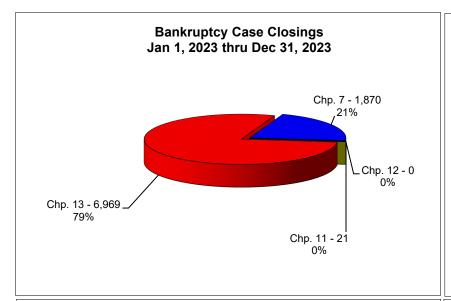
	2023 Over 2022	
	Jackson	Total %
Chapter 7	64	15.02%
Chapter 11	0	0.00%
Chapter 12	0	0.00%
Chapter 13	(25)	-1.78%
Totals:	39	2.12%


	2023 Over 2022		
	Memphis	Total %	
Chapter 7	165	13.58%	
Chapter 11	12	240.00%	
Chapter 12	0	0.00%	
Chapter 13	627	12.64%	
Totals:	804	13.01%	

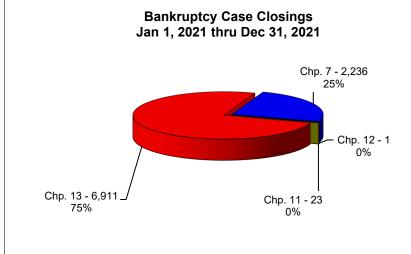
Calculation of percentages are rounded to two places. .745 would be shown as .75 or 75%, and .744 would be displayed as .74 or 74%.




United States Bankruptcy Court Western District of Tennessee

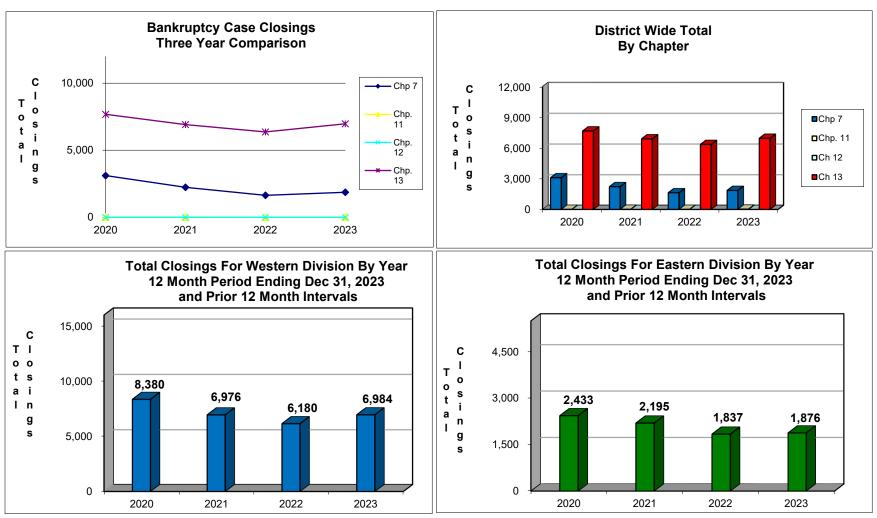








United States Bankruptcy Court Western District of Tennessee



NOTE: Data For Each Year was Calculated Beginning Dec 31, 2023 And Extending Backwards Twelve Months